
## PETRA III Status Report 2014.

- Overview
- User Run 2013/14
- Radiation Damage at Insertion Devices
- Status of the Extension Project



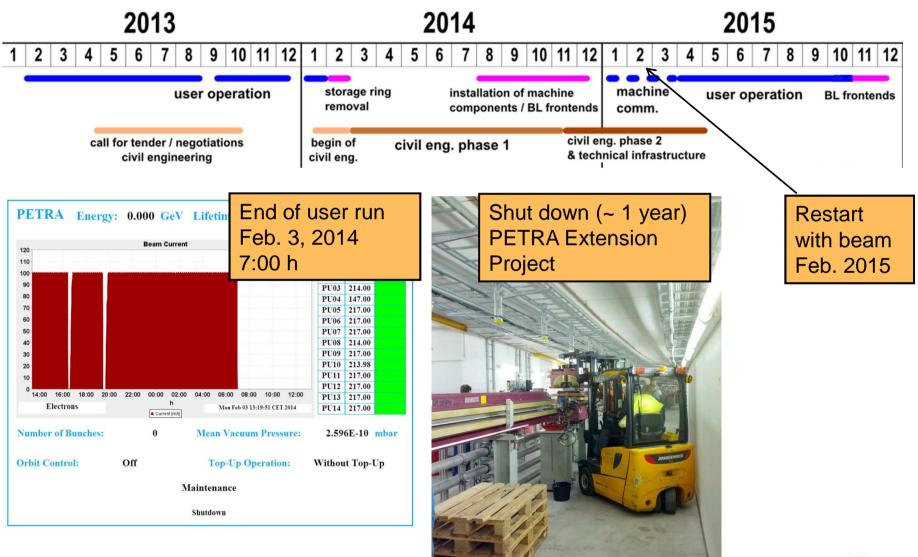


#### Rainer Wanzenberg MPE - DESY

XXII European Synchrotron Light Source Workshop, Grenoble Nov 25/26, 2014



#### **Overview**





### **Overview (cont.)**

10 New Beamlines

2 New Halls

#### North:

Damping Wiggler straight

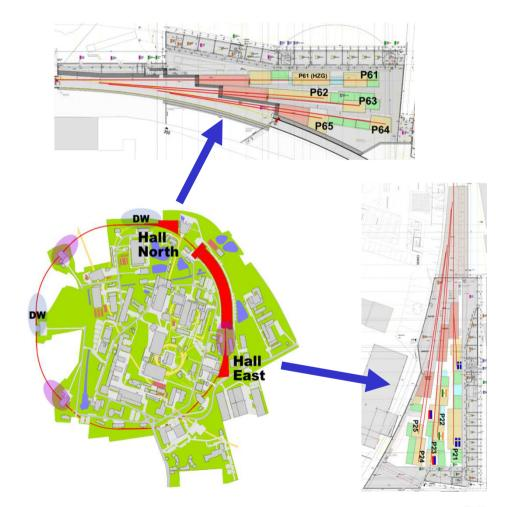
4 x new straight sections (2 m) (2 DBA cells in the arc)

#### East:

Long straigth section 2 Insertion devices

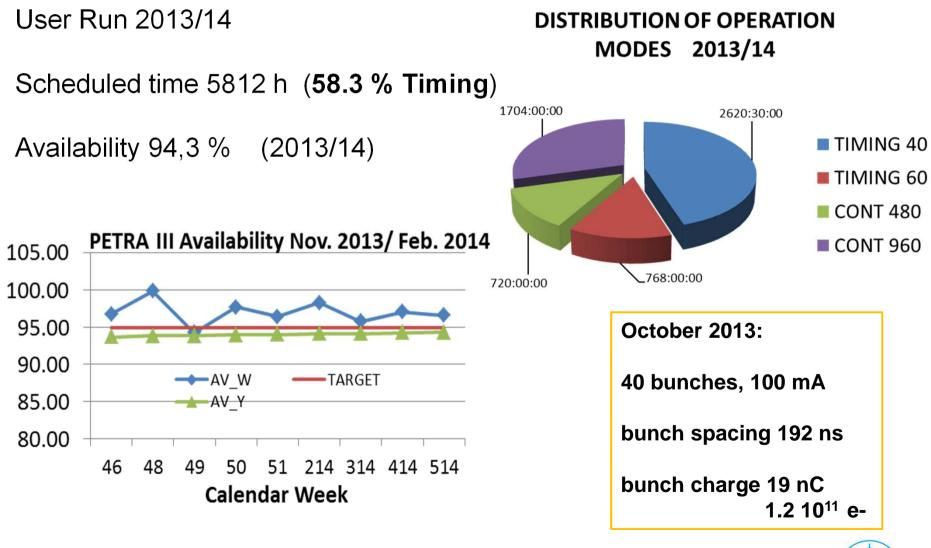
4 x new straight sections (2 m) (2 DBA cells in the arc)

### PETRA III: 14 + 10 = 24 Beamlines





### PETRA III – User Run 2013/14



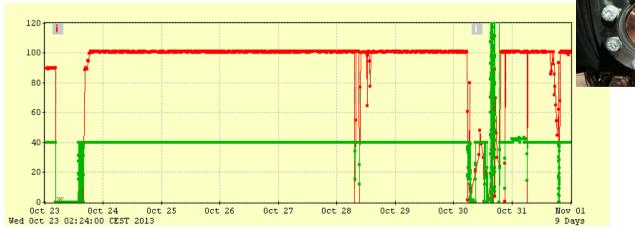


#### Timing Mode with 40 bunches and 100 mA

Limitation of the total beam current to 80 mA in the 40 bunch mode until Oct. 2013

- Problems with bellows in the undulator section, solved July 2013
- Temprature problems at Feedback Cavities (Circulators, Absobers) solved
- Problems with rf diagnostic window, solved Sept. 2013 (additional rf shielding)

#### First full week of user operation: 40 bunches, 100 mA Oct 24 – Oct 30, 2013





2011: damaged rf finger



2013: damaged window



window with new HOM shielding

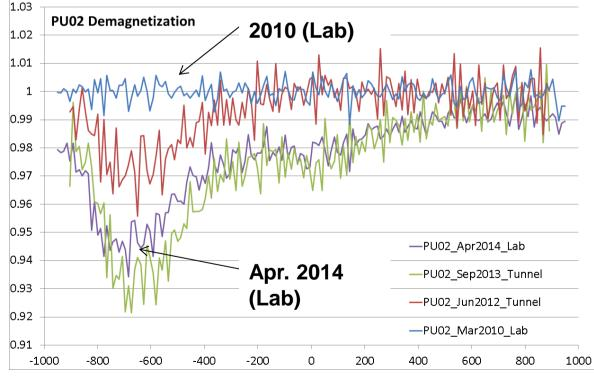



### **Radiation Damage of Insertion Devices**

- Degradation of the field quality at several undulators were observed (2 m long devices: PU02, PU03, PU08, PU12, 5 m long devices: PU01a, PU01b, PU10)
- Undulator PU02 and PU08 were removed from the tunnel
  - The degradation of the field quality was confirmed in laboratory measurements

P. Vagin et al. RADIATION DAMAGE OF UNDULATORS AT PETRA III IPAC 2014, Dresden, Germany

The device will be refurbished





~ 6 % demagnetization



Markus Tischer, Pavel Vagin (FS-US)

R. Wanzenberg | ESLS, Nov 25/26, 2014 | 6

### PETRA III: 14 Beamlines in the Max von Laue Hall

Number	ID Туре	Energy range (keV)	Cell	
P01	10 m U32 (2 x 5 m)	5 – 40		
P02	2 m U23	20 – 100	1	←
P03	2 m U29	8 – 25	1	
P04	4 m U65 (APPLE)	0.2 - 3.0	2	
P05	2 m U29	8 – 50	3	
P06	2 m U32	2.4 – 50	3	
P07 (option	4 m U19 (IV)	50 - 300	4	
low beta)	(pres. 2m)			
P08	2 m U29	5.4 – 30	5	←
P09	2 m U32	2.4 – 50	5	
P10	5 m U29	4 – 25	6	
P11	2 m U32	8 – 35	7	
P12	2 m U29	4 - 20	7	
P13	2 m U29	5 – 35	8	
P14	2 m U29	5 - 35	8	

Undulator PU02 and PU08 will be refurbished and reinstalled in Dec. 2014 and Jan. 2015







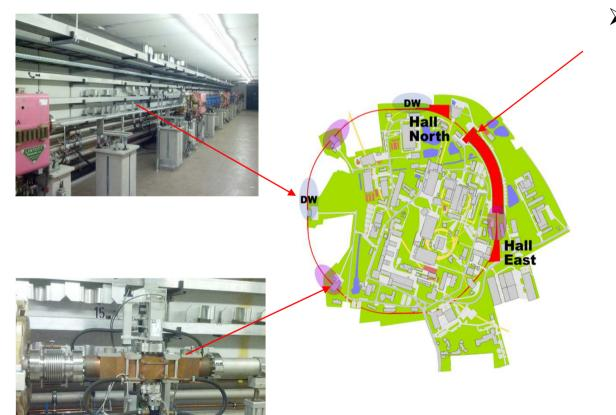
Max von Laue Hall: 14 beam lines 8 DBA cells ( length 23 m)



### **Damping Wigglers and Collimators**

>One Damping Wiggler was temporally removed from the tunnel

- The field quality was checked in the laboratory
- No significant degradation was found (max. 0.3 %)



P. Vagin et al. IPAC 2014, Dresden, Germany

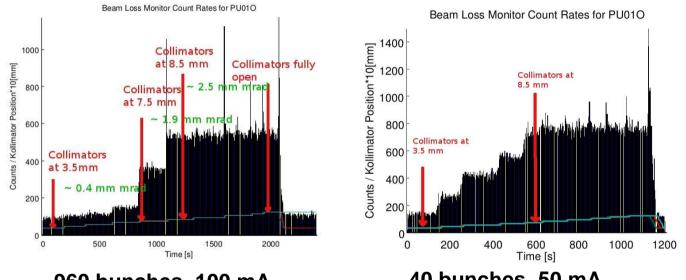
It is planned to install two additional collimators in the hall North East using the same design as the presently installed collimators

Presently two collimators are installed in the hall South West R. Wanzenberg | ESLS, Nov 25/26, 2014 | 8



### Study of beam losses

- $\succ$ Loss detectors were installed at the insertion devices (PIN diodes)
- Measurement of the loss rate versus collimator settings
- $\succ$ Measurements with different filling patters (40 bunches, 960 bunches)





#### Aperture of low gap devices

~ 2.5 mm rad

960 bunches, 100 mA

- 40 bunches, 50 mA
- > A region of constant count rates at narrow gap values of the collimators is not observed when PETRA III is operated with large single bunch currents.
- The count rate at large single bunch currents is considerably higher reflecting the low beam lifetime dominated by Touschek scattering

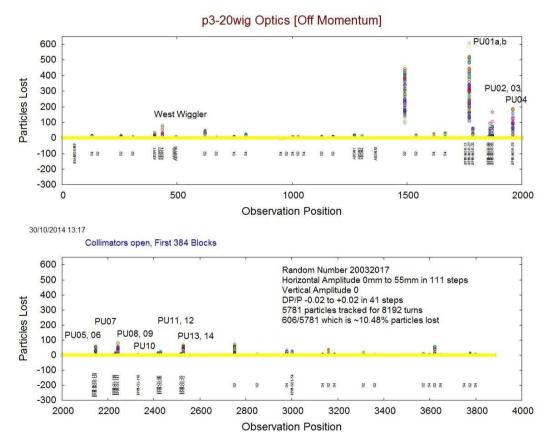
#### **Beam Dynamics Activities at PETRA III** Alexander Kling and R.W.,



#### Particle Tracking using Sixtrack

Tracking studies with sixtrack:

- Collimators open (SW)
- Different initial conditions (horz. amplitude
- ■off momentum particles (-0.2 % ... +0.2 %)



Devices with radiation damage: PU01a, PU01b, PU02, PU03, PU08, PU10, PU12

Further simulations are necessary, different effects:

- Dynamic aperture,
- momentum acceptance (+/- 1.5 %)
- Touschek scattering have to be differentiated in the simulations.



Gajendra K. Sahoo

### Beam Loss Monitor Test at the ESRF

Test of BLM at ESRF in October 2014

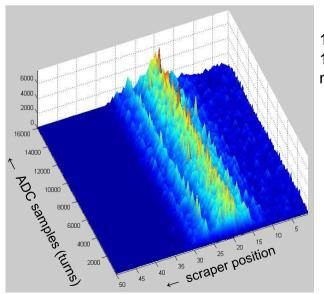
#### Detector:

Cherenkov radiator (SQ1 synthetic quartz) Photomultiplier (Hamamatsu R5900U) originally developed for the European-XFEL

 $\rightarrow$  A. Kaukher et al., Proc. BIW2012, Newport News (VA, USA) , p.35

- installed 8-9 m behind injection point, 7 m behind horizontal scraper
- comparison with ESRF BLMs

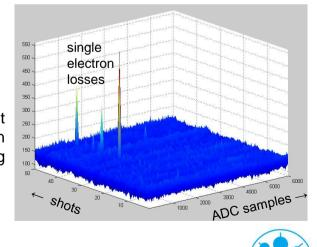




16 bunch mode 10 mA stored beam move internal scraper in

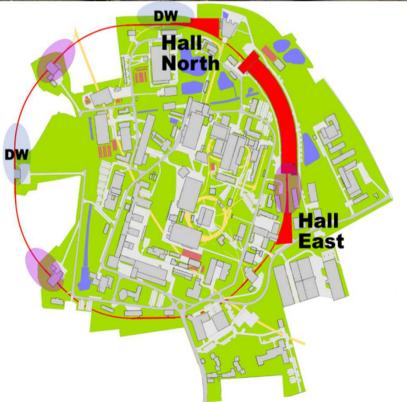
> dark current injection in main ring

Gero Kube (DESY) Kees Scheidt (ESRF)



### **Status of the PETRA III Extension Project**







Sep 15, 2014 topping-out ceremony



R. Wanzenberg | ESLS, Nov 25/26, 2014 | 12

### **Civil Construction**

**Civil construction** 

- Concrete slabs (part 1) were poured on April 29, 2014
- Delivery of the tunnel building
  - ✓ North July 30, 2014
  - ✓ East Aug. 12, 2014 on time and within specs









### Installation in the tunnel

Installation of infrastructure:


- Installation of survey marks
- Magnet foundations
- Cable trays
- Signal cables
- Water, nitrogen, compr. air
- Safety installations







#### Installation in the tunnel (cont.)



#### PETRA Extension North (Oct 29, 2014)

#### Status Nov. 2014

- Magnets completed
- Vacuum system almost completed
- Photon beam lines under construction
- Pipes for water, nitrogen, compressed air almost completed
- Cable trays completed

#### Missing:

- Undulator beam pipes
- Many cables (East)
- Undulators



### **Magnets**

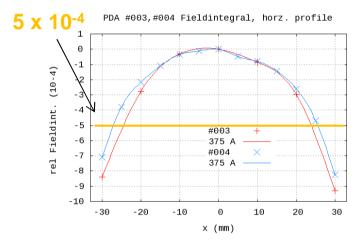
The Magnets are build, measured and certificated at Budker Institut, Novosibirks

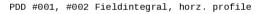


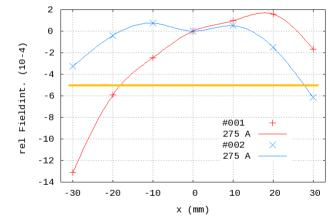




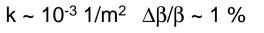
# Field measurements at DESY (Y. Holler)












#### Installation of photon beam lines



Components for the photon beam lines are installed in the North and East.

It is foreseen to install initially two undulators

Two photon beam lines (P64/P65 in North) will be operational in 2015.

#### Installation outside the tunnel

Magnet ring circuits (Dipole, main quadrupoles, sextupoles,...) are on bus bars in the old part of PETRA. They need to bypass the new halls outside the tunnel.

Cabling outside the tunnel is under way in the North and will end up on schedule. The East site will follow soon, but is significantly delayed.





#### **Recommissing plan**

- Dec. 2014, Reestablish all radiation safety installations, interlock test
- Jan. / Feb. 2015, Commission of the power supplies, Installation of missing cables, components (mainly East site)
- ➢ Feb. / March 2015, Commissioning with beam (6 weeks)
  - First turn steering, ..., Multibunch Feedback
  - Commissioning: new BPMs, Fast Orbit Feedback
  - Beam line set-up, first and foremost in the existing experimental hall
- > April 2015, User Run
  - Internal users
  - External users are scheduled from April 27, 2015
  - Maintenances ~ 0.5 day / week, 4.5 weeks
  - Machine Development, ~ 0.5 day / week , 1 week in summer
- > Nov. 2015, Winter shut down, further installations in the new exp. halls



I would like to thank my colleagues from DESY Michael Bieler, Joachim Keil, Alexander Kling \*), Gero Kube, Gajendar Kumar Sahoo, N.N., Markus Tischer, Pavel Vagin (FS-US), York Holler (MEA)

\*) now at University of Applied Sciences Osnabrück / Lingen



# Thank you for your attention !

